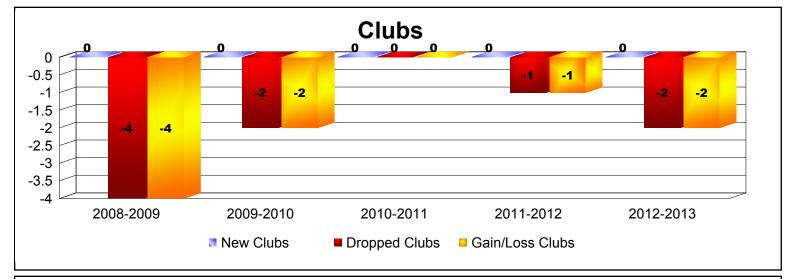
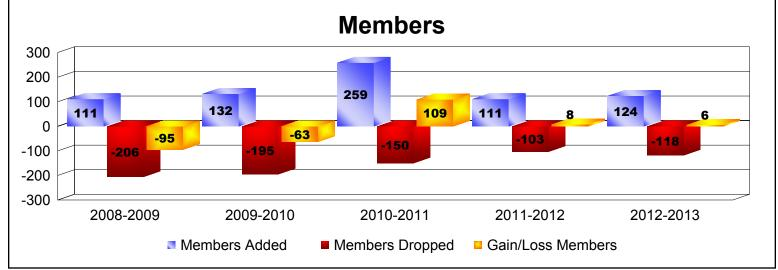
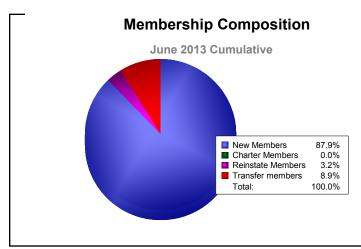
District 332 C

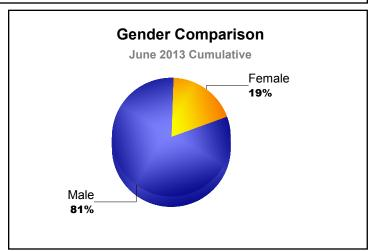
As of June 2013 Cumulative

Year	New Clubs	Dropped Clubs	Gain/ Loss Clubs	New Members	Charter Members	Reinstate Members	Transfer Members	Total Member Added	Total Members Dropped	Gain/ Loss Members
2008-2009	0	-4	-4	111	0	0	0	111	-206	-95
2009-2010	0	-2	-2	124	0	1	7	132	-195	-63
2010-2011	0	0	0	253	0	3	3	259	-150	109
2011-2012	0	-1	-1	105	0	4	2	111	-103	8
2012-2013	0	-2	-2	109	0	4	11	124	-118	6
Average	0	-2	-2	140	0	2	5	147	-154	-7









MBR0065 Page 1 of 1 9/12/2013 11:20:02AM